

Capacity Interconnection Rights (CIR) Transfer Process Education

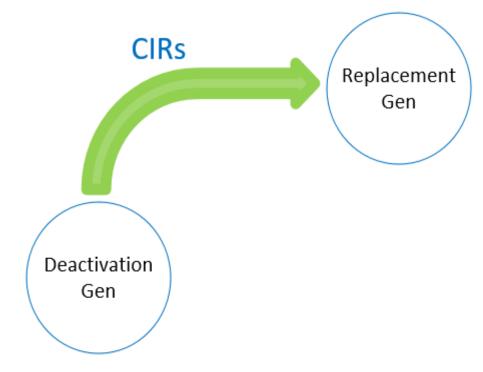
Ed Franks

Interconnection Analysis Department Interconnection Process Subcommittee September 27, 2023

CIR Transfer Process



- Transfer CIRs from a Deactivation capacity generation resource to a Replacement generation resource
 - Requires an official Deactivation Notice sent to PJM (for the Deactivation resource)
 - Requires a New Service Request application submitted to PJM (for the Replacement resource), along with applicable deposits
 - Application submitted after the Deactivation Notice is received by PJM
 - Application must be submitted before CIRs expire, which is 1 year after the Actual Deactivation Date
 - Must also note the intent to claim and transfer CIRs via submission of "Notice of Intent to Transfer CIRs" form
 - https://www.pjm.com/planning/servicerequests/application-and-forms
 - Same CIR holder for both the deactivation resource and the replacement resource
- The Replacement generation resource, along with the CIR Transfer, is evaluated and processed as part of the PJM New Services Request Cycle Process



2



- CIR Transfer Process is applicable to all generation resources provided that the resource has CIRs (i.e. Capacity Generation Resources)
 - Only CIRs may be transferred (i.e. "Capacity MWs")
 - "Energy-Only" rights/MWs are not eligible for CIR Transfer
- Replacement generation resource is not required to be located at the same Point of Interconnection (POI) as the Deactivation generation resource
 - The CIR Transfer Issue Charge applies only to Replacement Generation Capacity Resources located at the same POI as the Deactivation resource.
 - Different POIs are out of scope of the Issue Charge and CIR Transfers associated with different POIs will remain being processed and evaluated under existing processes.



Evaluation of CIR Transfers

- Reliability Analysis is performed as part of the PJM New Services Request Cycle Process to evaluate all interconnection requests, including Replacement generation resource/CIR Transfer requests.
- Reliability Analysis is performed to:
 - 1. Determine impacts to system capability for the proposed transfer of CIRs from the Deactivation generation resource to the Replacement generation resource
 - a. Determine impacts to system capability due to the Replacement generation resource itself (i.e. the "CIRs" may not cause a reliability violation, but the electrical characteristics of the Replacement resource may)
 - 2. Determine and assign cost responsibility for transmission system upgrades, if impacts are found
 - a. The Replacement generation resource is part of a Cycle within the PJM New Services Request Cycle Process and cost responsibility may be shared with other New Service Requests in the same Cycle.

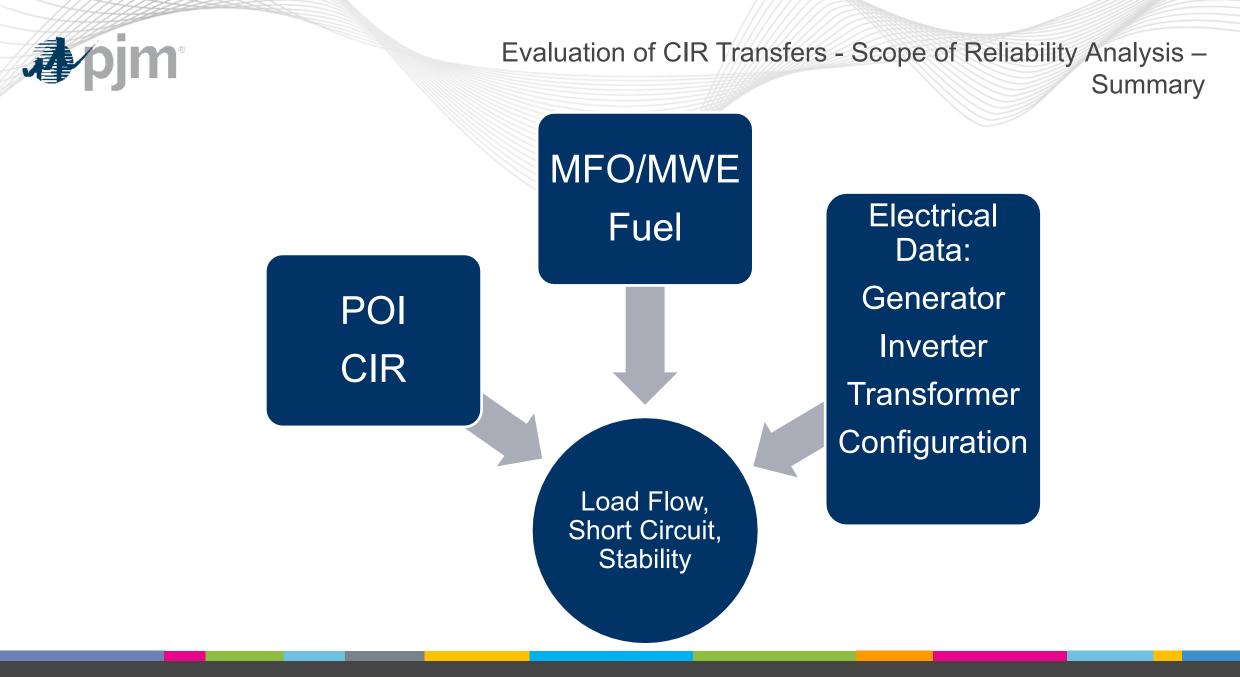


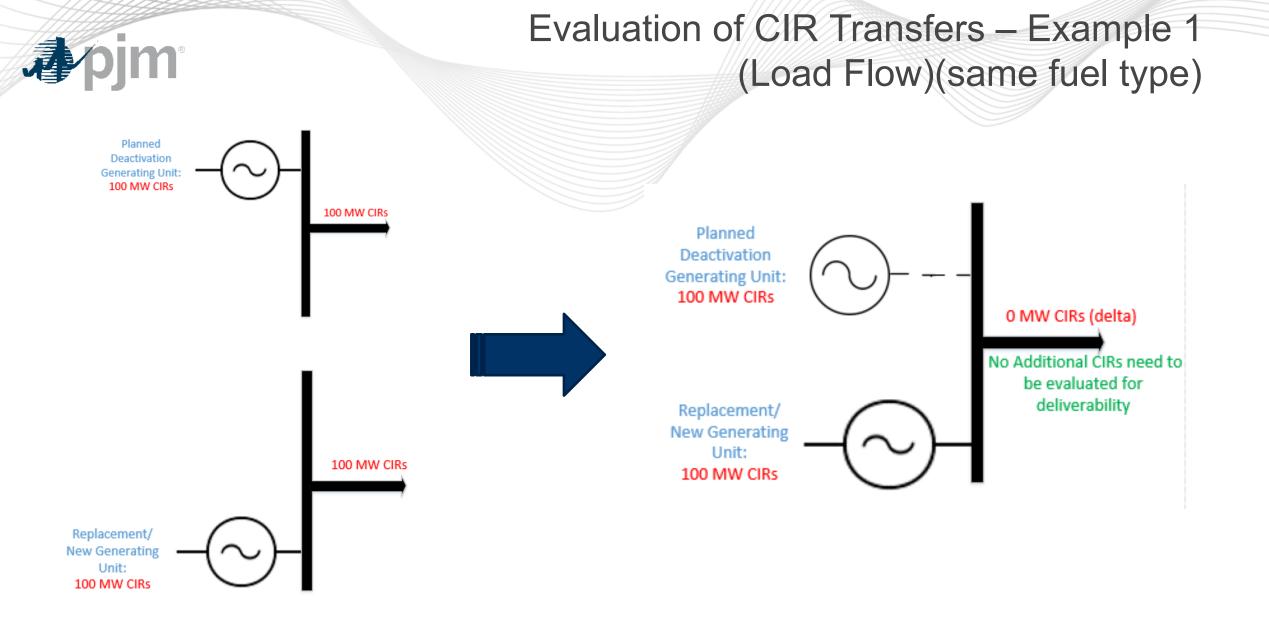
Evaluation of CIR Transfers - Scope of Reliability Analysis -

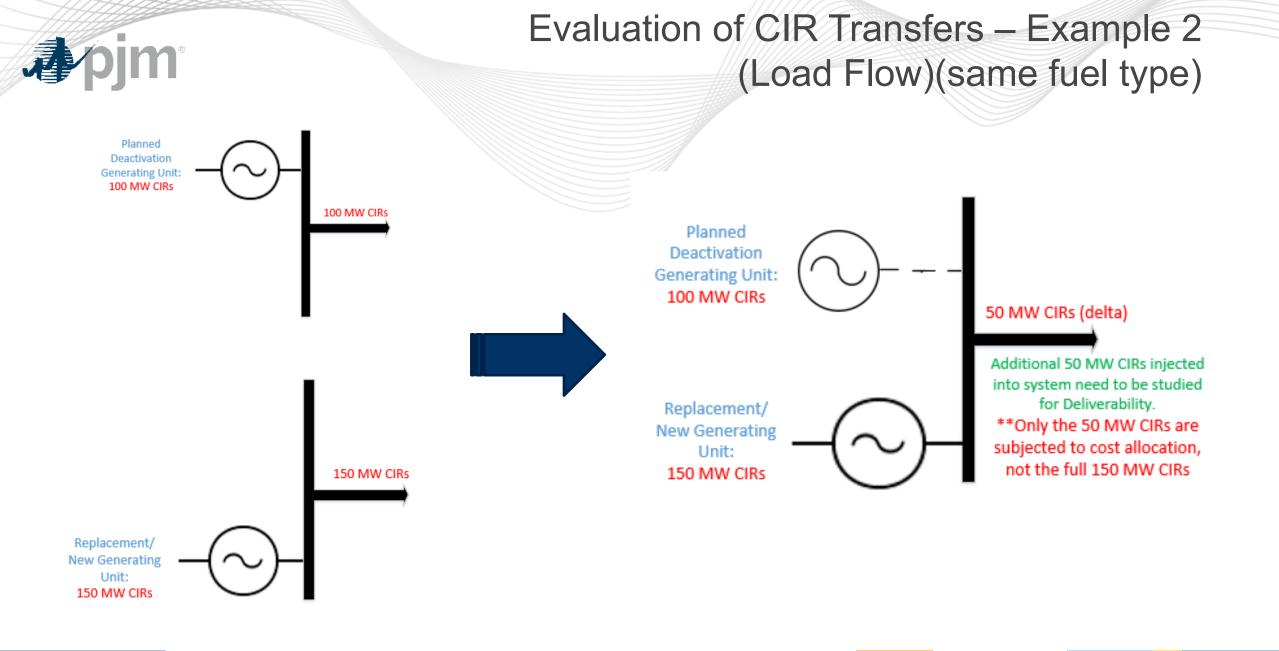
Load Flow, Short Circuit, Stability

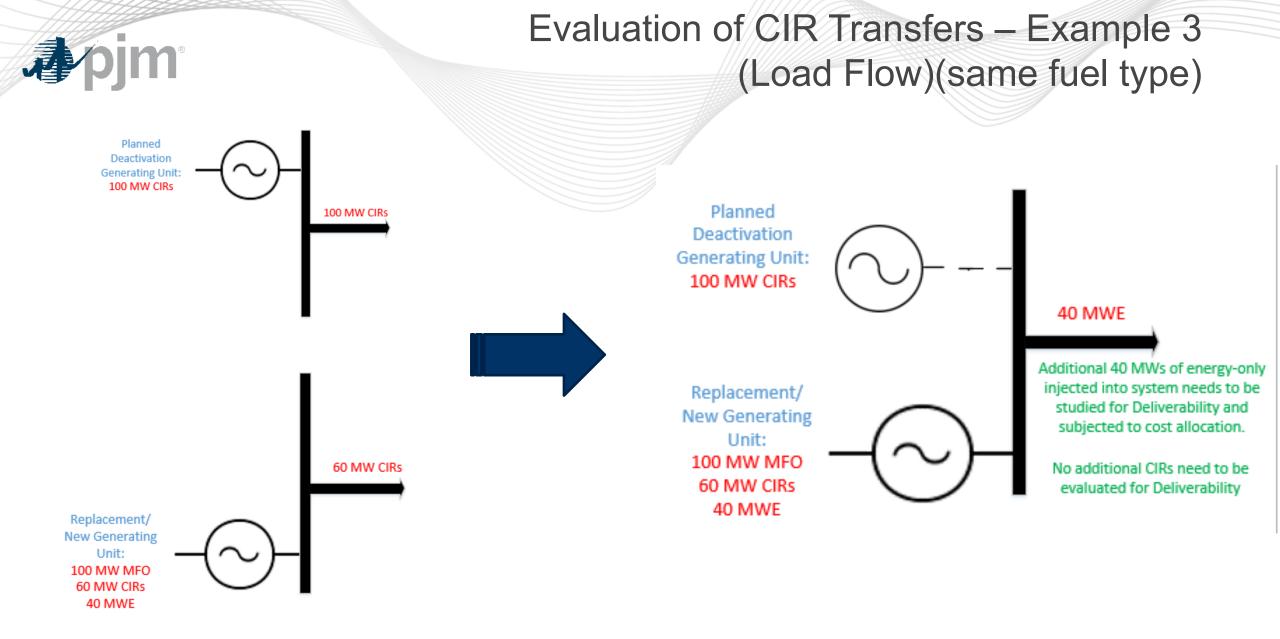
Load Flow

- Evaluate thermal system capability by comparing the Deactivation resource's POI, MW capabilities, and Fuel to the Replacement resource's POI, MW capabilities, and Fuel
- Includes various models/seasons (Summer Peak, Winter Peak, Light Load)
 - Key Input #1: What is the delta/difference in magnitude of CIRs being transferred?
 - Key Input #2: Is there additional "Energy-Only" MWs, in addition to the CIRs, being requested by the Replacement resource?
 - Key Input #3: What types of generation are involved in the transfer for both the Deactivating resource as well as the Replacement resource (i.e synchronous, wind, solar, storage, etc.) ?
 - Each generation type/fuel can have different Deliverability ramping criteria per the PJM Generator Deliverability Test (see Slide 10 for example)
- Electrical characteristics of Replacement resource vs. Deactivation resource (key for Short Circuit & Stability)
 - Machine parameters (synchronous generator, inverter)
 - Other equipment parameters (transformers, collector system, attachment line)
- Short Circuit
 - Evaluate short circuit capability on the system by comparing the Deactivation resource's POI and Electrical characteristics to the Replacement resource's POI and Electrical characteristics
 - Does the Replacement resource cause an increase in fault current as compared to the Deactivation resource ?
 - If so, is there any equipment overstressed that would require upgrading?
- <u>Stability</u>
 - Monitor system performance by comparing the Deactivation resource's POI, MW output, and Electrical characteristics to the Replacement resource's POI, MW output, and Electrical characteristics
 - Does the Replacement resource introduce any instability on the system as compared to the Deactivation resource?









Dim Evaluation of CIR Transfers – Example 4 (Load Flow)(different fuel type)

	Summer Pe	eak Deliverability	Winter Peak	Deliverability	Light Load Deliverability	
	Single	Common Mode		Common Mode		Common Mode
	Contingency	Contingency	Single Contingency	Contingency	Single Contingency	Contingency
Deactivation Resource (Coal)	CIR	Max Summer Net	Max Winter Net	Max Winter Net		If in Base Dispatch: CIR*(1-PJM EEFORd) If not in Base Dispatch: 0
Replacement Resource (Tracking Solar)	CIR	P80%	P80%	P80%	Capacity Factor	Capacity Factor

Ramping limits/criteria above per new PJM Generator Deliverability Test (M14B), approved in Jan. 2023. For more details, please see M14B.

		Summer Peak Deliverability		Winter Peak Deliverability		Light Load Deliverability	
		Single	Common Mode		Common Mode		Common Mode
		Contingency	Contingency	Single Contingency	Contingency	Single Contingency	Contingency
	Deactivation						
100 MW MFO	Resource	100 MW	100 MVV	100 MVV	100 MW	0 MW	0 MW
100 MW CIRs	(Coal)						
	Replacement						
100 MW MFO	Resource	60 MVV	85 MW	5 MVV	5 MVV	55 MVV	55 MVV
60 MW CIRs	(Tracking						
40 MWE	Solar)						

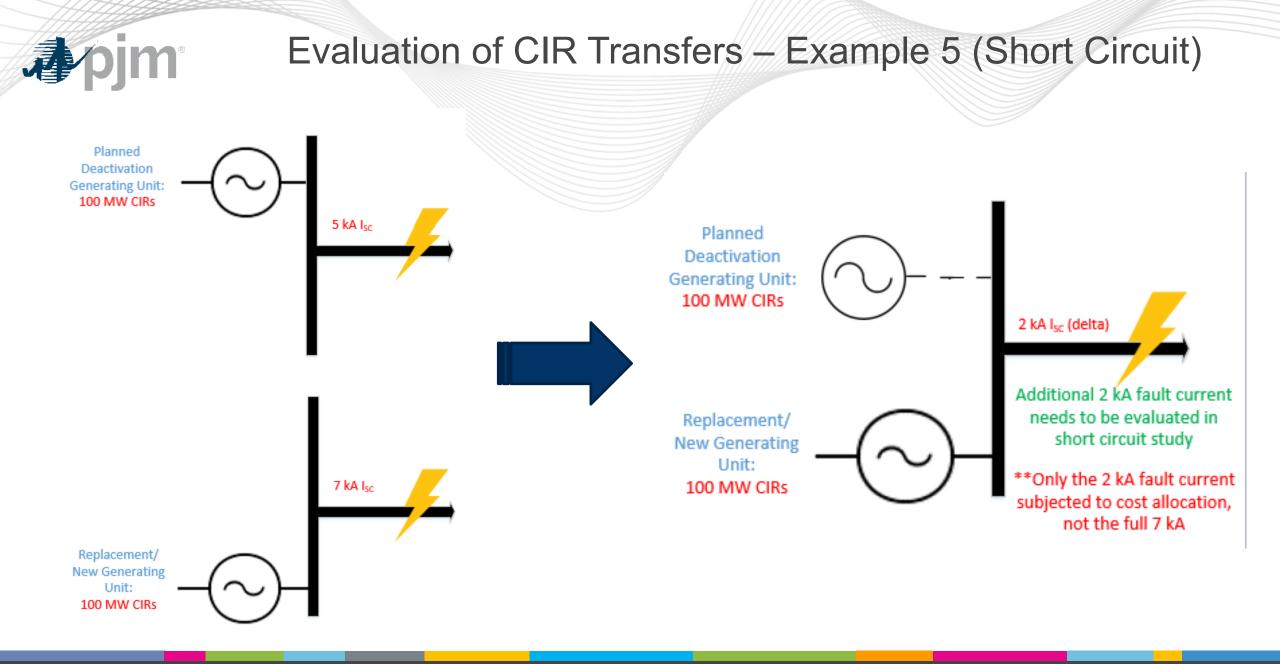
MW values used in this table are for illustration purposes only.

Thermal Observations:

Summer Peak/Winter Peak: The MWs ramped/delivered from the Deactivating Coal resource exceed the MWs ramped/delivered from the Replacement Solar resource. Thus, there would be no thermal load flow violations introduced by the Replacement Solar resource.

Light Load: The MWs ramped/delivered from the Replacement Solar resource exceed the MWs ramped/delivered from the Deactivating Coal resource.

Thus, there could be thermal load flow violations introduced by the Replacement Solar resource that would require testing.







Although a Replacement Resource may interconnect at the same POI as a Deactivating Resource:

- System capability can be degraded by the Replacement Resource
- Reliability violations may be introduced by the Replacement Resource
- System upgrades may be required to mitigate the reliability violations

≻ How can this occur?

- Replacement resource requesting additional CIRs being injected at the POI
- PJM Generator Deliverability Test ramping criteria considers not only CIRs, but also MFO/Energy as well as Fuel Type (different Deliverability ramping criteria between the Deactivating resource and the Replacement resource)
- Different electrical characteristics/parameters between the Deactivating resource and the Replacement resource
- Reliability analysis captures these potential system impacts introduced by the Replacement resource, and other interconnection requests, and allocates cost for the required system upgrades between all interconnection requests contributing to the need for the system upgrade.



CIR Transfer Process – References

- PJM Tariff, Part VI
 - Sections 230.3.3 & 230.4
- PJM Tariff, Part VIII
 - Section 403, D.1
 - Section 426, C.3 & C.4
- PJM Manual 14H
 - Section 2.2.1
 - Section 9.5.3
- PJM Manual 14B
 - Attachment C.3 "Deliverability of Generation" (i.e. Generator Deliverability Test)





Presenter: Ed Franks

Edmund.Franks@pjm.com

CIR Transfer Process Education

Member Hotline (610) 666 – 8980 (866) 400 – 8980 custsvc@pjm.com