Subregional RTEP Committee FirstEnergy Supplemental Projects

October 8, 2021

Submission of Supplemental Projects for Inclusion in the Local Plan



Need Number: APS-2020-001

Process State: Submission of Supplemental Project for Inclusion in the Local Plan 10/8/2021

Previously Presented:

Need Meeting 4/17/2020

Solution Meeting 2/17/2021

Project Driver:

Equipment Material Condition, Performance and Risk Operational Flexibility and Efficiency

Specific Assumption Reference:

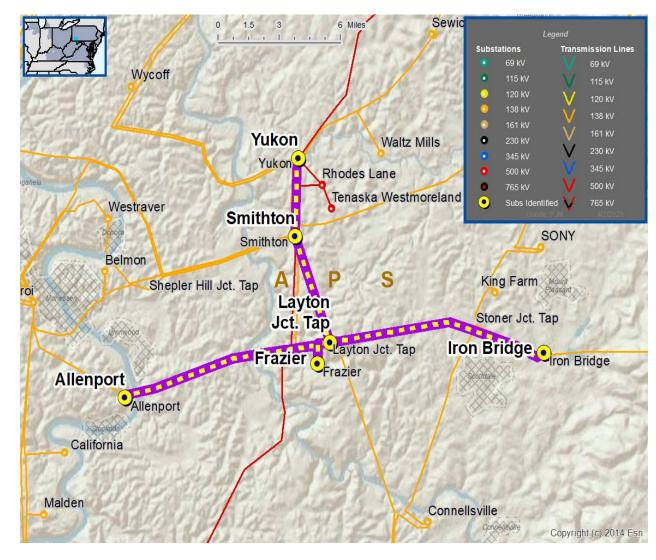
System Performance Projects Global Factors

- System reliability and performance
- Substation/line equipment limits

Upgrade Relay Schemes

- Relay schemes that have a history of misoperation
- Obsolete and difficult to repair communication equipment (DTT, Blocking, etc.)
- Communication technology upgrades
- Bus protection schemes

Continued on next slide...





Problem Statement:

- FirstEnergy has identified protection schemes using a certain vintage of relays and communication equipment that have a history of misoperation.
- Proper operation of the protection scheme requires all the separate components perform adequately during a fault.
- In many cases the protection equipment cannot be repaired due to a lack of replacement parts and available expertise in the outdated technology.
- Transmission line ratings are limited by terminal equipment.

Need #	Transmission Line / Substation Locations	Existing Line Rating (SN / SE)	Existing Conductor Rating (SN / SE)	Limiting Terminal Equipment
	Allenport – Frazier 138 kV Line	225/295	294/360	Substation Conductor, Line Trap
APS-2020-001	Frazier – Layton Junction 138 kV Line	292/359	292/359	N/A
	Yukon – Smithton Tap 138 kV Line	285/287	285/351	Line Relaying, Line Trap
	Smithton Tap – Layton Junction 138 kV Line	236/299	236/299	N/A
	Iron Bridge – Layton Junction 138 kV Line	225/287	268/333	Line Relaying, Substation Conductor, Line Trap, CTs



Selected Solution:

Need Number	Transmission Line / Substation Locations	Supplementa I Project ID	New MVA Line Rating (SN / SE)	Scope of Work	Estimated Cost (\$ M)	Target ISD
APS-2020- 001	Allenport – Frazier 138 kV Line		294/360	 Allenport 138 kV Substation – Replace line disconnect switches, CCVT, line Trap, line tuner, coax, replace substation conductor, install AMETEK Smart-Gap in line tuner 		4/2/21
	Frazier – Layton Junction 138 kV Line		292/359	-		
	Yukon – Smithton Tap 138 kV Line	s2549	285/351	 Yukon 138 kV Substation – Replace line disconnect switches, CCVT, line trap, line tuner, coaxial cable, install AMETEK Smart-Gap in line tuner 	\$3.8 M	
	Smithton Tap – Layton Junction 138 kV Line		236/299	-		
	Iron Bridge – Layton Junction 138 kV Line		268/333	 Iron Bridge 138 kV Substation – Replace line disconnect switch, CCVT, line trap, line tuner, coaxial cable, substation conductor, install AMETEK Smart-Gap in line tuner 		

Model: 2020 RTEP model for 2025 Summer (50/50)



Need Number: APS-2019-015 and APS-2020-009

Process State: Submission of Supplemental Project for Inclusion in the Local Plan 10/8/2021

Previously Presented:

Needs Meeting(s) -12/18/2019 and 05/22/2020 Solutions Meeting 03/19/2021

Project Driver:

Equipment Material Condition, Performance and Risk Operational Flexibility and Efficiency

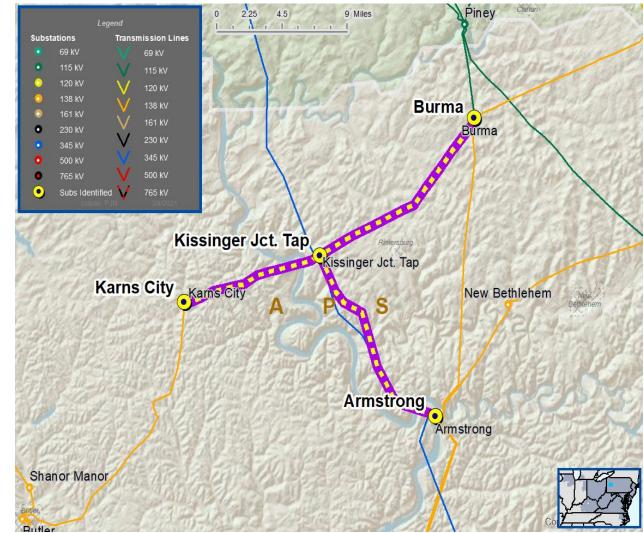
Specific Assumption Reference:

System Performance Projects Global Factors

- System reliability and performance
- Substation/line equipment limits

Upgrade Relay Schemes

- Relay schemes that have a history of misoperation
- Obsolete and difficult to repair communication equipment (DTT, Blocking, etc.)
- Bus Protection schemes





Problem Statement:

- FirstEnergy has identified protection schemes using a certain vintage of relays and communication equipment that have a history of misoperation.
- Proper operation of the protection scheme requires all the separate components perform adequately during a fault.
- In many cases the protection equipment cannot be repaired due to a lack of replacement parts and available expertise in the outdated technology.
- Transmission line ratings are limited by terminal equipment.

Need Number	Transmission Line / Substation Locations	Existing Line Rating (SN / SE)	Existing Conductor Rating (SN / SE)	Limiting Terminal Equipment
APS-2019-015	Karns City – Butler 138 kV Line	141/179	160/192	Substation Conductor
APS-2020-009	Karns City – Kissinger 138 kV Line	221/268	221/268	Line Relaying (existing rating 306 MVA (WE) conductor rating 317 MVA (WE)
	Armstrong – Kissinger 138 kV Line	221/268	221/268	N/A
	Burma – Kissinger 138 kV Line	293/332	308/376	Substation Conductor, Line Relaying, Line Trap, Circuit Breaker



Proposed Solution:

Need Number	Transmission Line / Substation Locations	Supplemental Project ID	New MVA Line Rating (SN / SE)	Scope of Work	Estimated Cost (\$ M)	Target ISD
APS-2019- 015	Karns City – Butler 138 kV Line	s2550	160/192	 At Karns City 138 kV Substation – Replace breaker, disconnect switches, line trap, line tuner, coax, CVT, and substation conductor. Install MCOV surge arrestors and AMETEK Smart-Gap in line tuner At Butler 138 kV Substation – Replace breaker, disconnect switches, line trap, line tuner, coax, CVT, and substation conductor. Install MCOV surge arrestors and AMETEK Smart-Gap in line tuner 	\$1.9	10/15/2022
APS-2020- 009	Carns City – Kissinger Jct 138 kV ine		221/268	 At Karns City 138 kV Substation – Replace breaker, line trap, line tuner, coax, and CVT. Install MCOV surge arrestors and AMETEK Smart-Gap in line tuner 		
	Armstrong – Kissinger Jct 138 kV Line	s2551	221/268	 At Armstrong 138 kV Substation – Install AMETEK Smart-Gap in line tuner 	\$1.8	06/01/2023
	Burma – Kissinger Jct 138 kV Line		308/376	 At Burma 138 kV Substation – Replace breaker, disconnect switches, line trap, CVT, and substation conductor. Install MCOV surge arrestors and AMETEK Smart-Gap in line tuner 		

Model: 2020 RTEP model for 2025 Summer (50/50)



APS Transmission Zone M-3 Process

Need Number: APS-2020-007

Process State: Submission of Supplemental Project for Inclusion in the Local Plan 10/8/2021

Previously Presented:

Need Meeting – 05/22/2020 Solutions Meeting – 03/19/2021

Project Driver:

Operational Flexibility and Efficiency

Specific Assumption Reference:

System Performance Projects

- Load at risk in planning and operational scenarios Add/Expand Bus Configuration
- Reduce the amount of exposed potential local load loss during contingency conditions
- Eliminate simultaneous outages to multiple networked elements

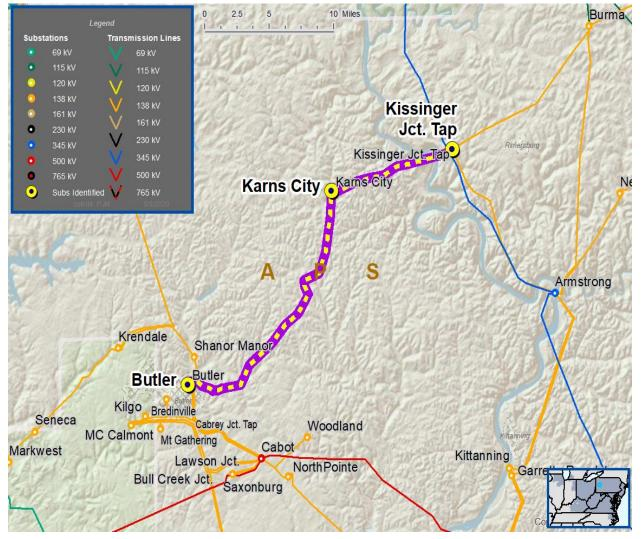
Problem Statement:

Loss of the Karns City #1 or #2 138-25 kV transformer results in significant voltage drop on the 25 kV system. Karns City substation consists of:

- Two distribution transformers connected to transmission with switches
- Two networked 138 kV transmission lines

Transmission lines are limited by terminal equipment.

- Karns City Butler 138 kV existing line rating is 141 / 179 MVA (SN/SE). The existing transmission line conductor rating is 160 /192 MVA (SN/SE). (substation conductor) Refer to APS-2019-015.
- Karns City Kissinger Junction 138 kV existing line rating is the existing transmission line conductor rating of 221 / 268 MVA (SN/SE). The winter emergency line rating is limited to 306 MVA from 317 MVA. (line relaying) Refer to APS-2020-009.





APS Transmission Zone M-3 Process

Need Number: APS-2020-007

Process State: Submission of Supplemental Project for Inclusion in the Local Plan 10/8/2021

Selected Solution:

At Karns City 138 kV Substation:

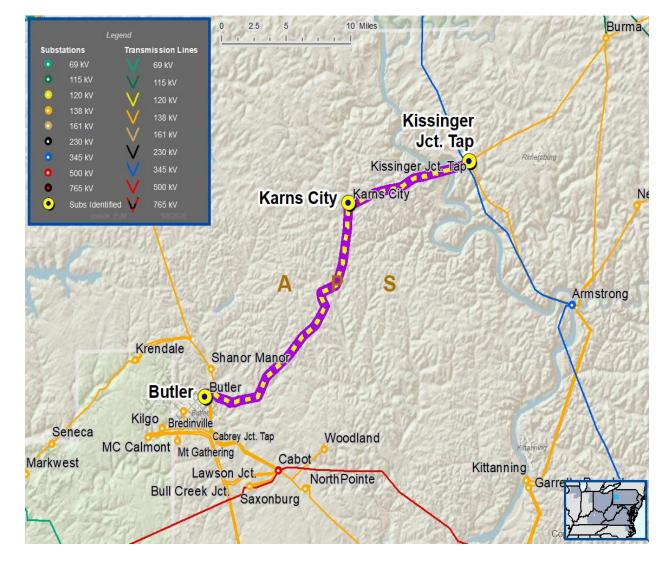
- Install a 138 kV bus tiebreaker disconnect switches.
- Install 138 kV CVT's and support structure.
- Replace/add 25 kV VT's.
- Upgrade relaying and protection.

Estimated Project Cost: \$1.3M

Projected In-Service: 11/19/2022

Supplemental Project ID: s2542

Model: 2020 RTEP model for 2025 Summer (50/50)





Need Number: APS-2021-001

Process State: Submission of Supplemental Project for Inclusion in the Local Plan 10/8/2021

Previously Presented:

Need Meeting --2/17/2021 Solution Meeting -- Solution Meeting 4/16/2021

Project Driver:

Equipment Material Condition, Performance and Risk Operational Flexibility and Efficiency

Specific Assumption Reference:

Global Factors

System reliability and performance

Add/Expand Bus Configuration

Capability to perform substation maintenance

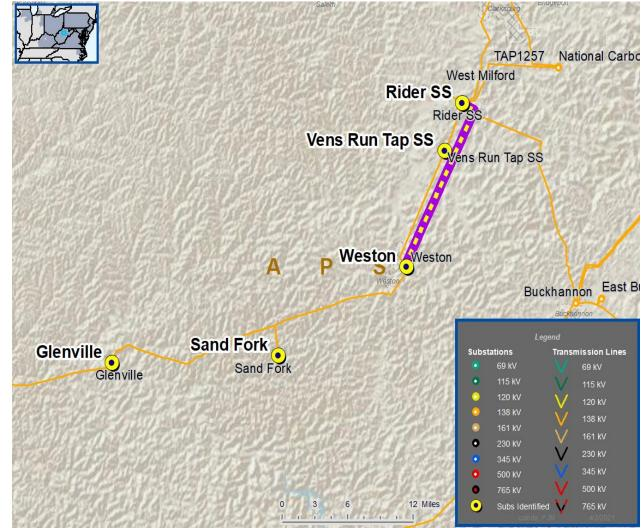
Permanent Reactive Device Installations

 Non-BES transmission systems facilities evaluation identifies the need for a permanent reactive device

Problem Statement:

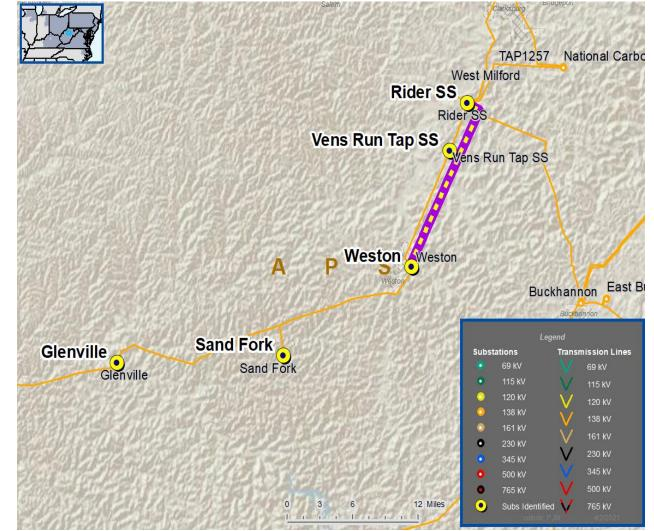
Due to the load addition at Vens Run (s2293), a maintenance outage of the Rider to Vens Run 138 kV line followed by the loss of the Weston 138 kV capacitor results in low voltage at Weston, Vens Run, and Sand Fork 138 kV substations (0.89 p.u.).

APS Transmission Zone M-3 Process Sand Fork, Weston, Vens Run 138 kV





APS Transmission Zone M-3 Process Sand Fork, Weston, Vens Run 138 kV



Need Number: APS-2021-001

Process State: Submission of Supplemental Project for Inclusion in the Local Plan 10/8/2021

Selected Solution:

At Glenville SS:

- Extend the 138 kV bus
- Install 26.4 MVAR 138 kV Capacitor
- Install 138 kV Capacitor switcher

Estimated Project Cost: \$1.3M Projected In-Service: 6/01/2021 Supplemental Project ID: s2543 Model: 2020 RTEP model for 2025 Summer (50/50)



APS Transmission Zone M-3 Process Gore Substation

Need Number: APS-2021-002

Process State: Submission of Supplemental Project for Inclusion in the Local Plan 10/8/2021

Previously Presented:

Need Meeting – 2/17/2021

Solution Meeting – 4/16/2021

Project Driver:

Customer Service

Specific Assumption Reference:

Existing wholesale customer connection request will be evaluated per FirstEnergy's "Requirements for Transmission Connected Facilities" document and "Transmission Planning Criteria" document.

Problem Statement:

Existing Wholesale Customer Connection – Gore substation expansion to accommodate existing wholesale customer station upgrades.





APS Transmission Zone M-3 Process Gore Substation

Need Number: APS-2021-002

Process State: Submission of Supplemental Project for Inclusion in the Local Plan 10/8/2021

Selected Solution:

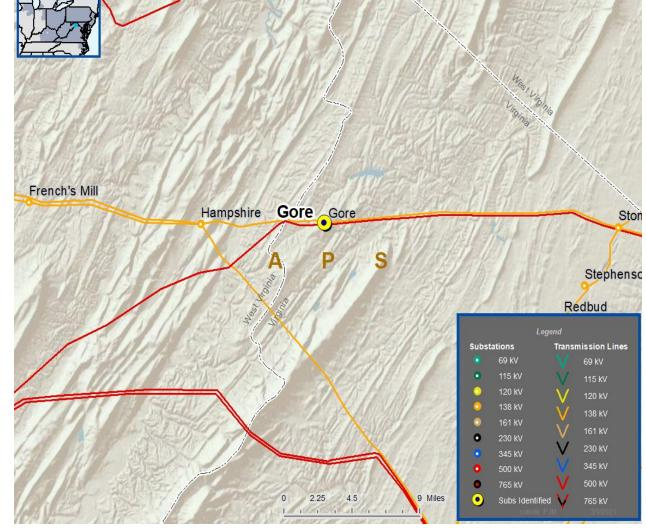
At Gore:

- Install 138 kV breaker on the Stonewall terminal
- Remove existing Stonewall 138 kV line switch
- Adjust relaying

At Stonewall

Adjust relaying

Estimated Project Cost: \$0.0M (Reimbursable) Projected In-Service: 5/01/2021 Supplemental Project ID: s2544 Model: 2020 RTEP model for 2025 Summer (50/50)





Revision History

10/08/2021 – V1 – Local plan posted on pjm.com (S2549, S2550, S2551, s2542, s2543 & S2544)