

Performance Score

Regulation Market Issues Senior Task Force

Aug. 30, 2016

Danielle Croop, senior engineer – Performance Compliance

www.pjm.com PJM©2016



- Working to enhance/improve performance scoring for regulation
 - Performance Score Calculation (Matrix Item 15, 16, 16A, 16B, 16C)
 - Regulation Participation Threshold (Matrix Item 17, 18B)
 - Regulation Qualification Testing (Matrix Item 14)



- Performance Score Calculation: Re-evaluated the calculation of accuracy, delay and precision and the inclusion of all three components
 - Using all components in performance scoring captures resource performance effectively when resources are following the signal fairly well, but does not do a good job during periods of poor performance
 - Value in keeping status quo equation to be able to capture signal correlation, timeliness and absolute error
 - Proposing an initial threshold evaluation on precision before scoring resources to better capture periods of poor performance
 - If precision score > 75%, score interval status quo (1/3A +1/3D + 1/3P)
 - If precision score < 75%, score interval as precision only (1/3*0 +1/3* 0 + 1/3P)



- Performance Score Calculation
 - Status Quo: 1/3 accuracy + 1/3 delay + 1/3 precision
 - Equations will stay status quo

Accuracy & Delay Calculation:

$$\frac{Correlation}{\underset{\delta=0 \text{ to 5 Min}}{Score}} = r_{Signal ,Response (\delta,\delta+5Min)}$$

$$\frac{Delay}{Score} = Abs \left| \frac{\delta - 5 Minutes}{5 Minutes} \right|$$

Precision Calculation:

$$Error = Avg \ of \ Abs \ \frac{Response - Regulation \ Signal}{Hourly \ Average \ Regulation \ Signal}$$

$$\frac{Precision}{Score} = 1 - \frac{1}{n} \sum Abs(Error)$$



	Current	75% threshold	75% threshold, no precision
Performance Calculation	1/3 A + 1/3 D + 1/3 P	If P < 75% 0 + 0 + 1/3P	If P < 75% 0 + 0 + 0
		If P > 75% 1/3 A + 1/3 D + 1/3 P	If P > 75% 1/3 A + 1/3 D + 1/3 P

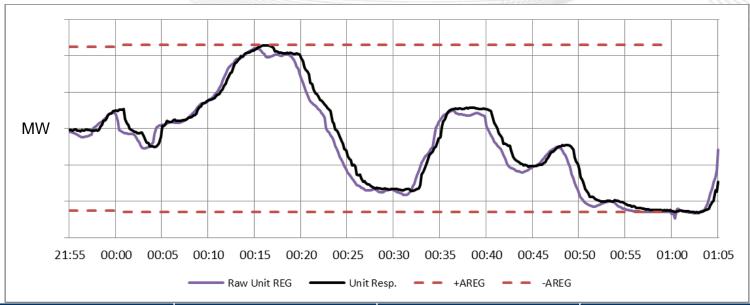
Scoring equations are used on a <u>10-second interval basis</u>, each component is then averaged for the hour for overall performance score

A = Accuracy

D = Delay

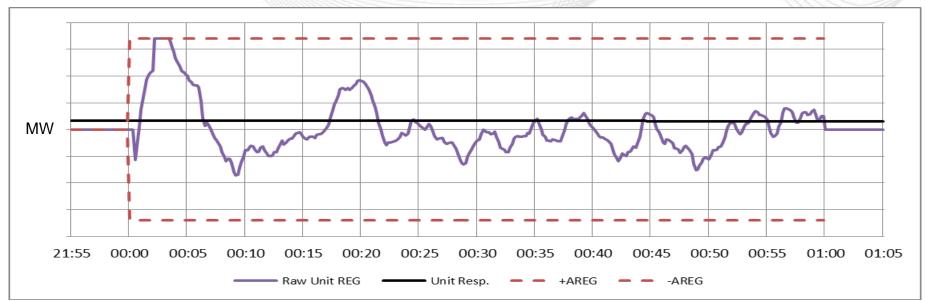
P = Precision





	Current	75% threshold	75% threshold, no precision
Performance (hourly)	0.899	0.755	0.706
Accuracy	0.901	0.688	0.688
Delay	0.945	0.727	0.727
Precision	0.851	0.851	0.702

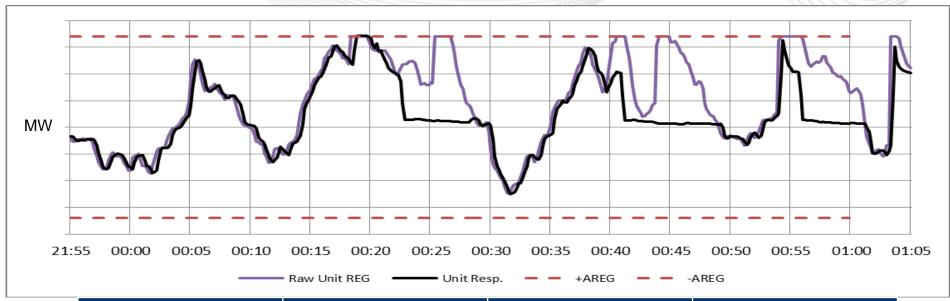




	Current	75% threshold	75% threshold, no precision
Performance	0.291	0.117	0.074
Accuracy	0.264	0.052	0.052
Delay	0.385	0.073	0.073
Precision	0.225	0.225	0.098

www.pjm.com 7 PJM©2016

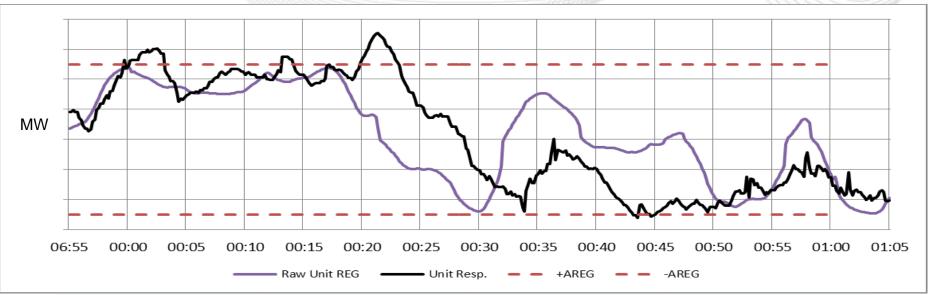




	Current	75% threshold	75% threshold, no precision
Performance	0.792	0.620	0.602
Accuracy	0.794	0.557	0.557
Delay	0.909	0.630	0.630
Precision	0.671	0.671	0.617

www.pjm.com 8 PJM©2016

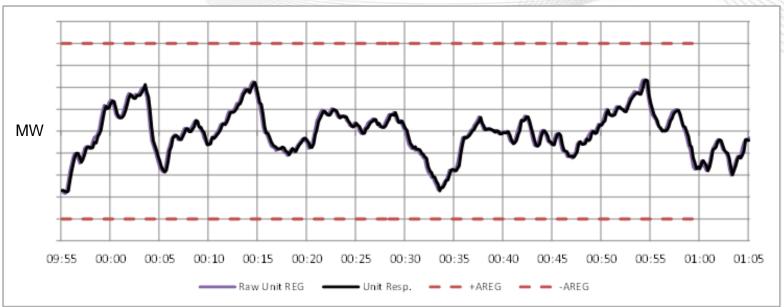




	Current	75% threshold	75% threshold, no precision
Performance	0.626	0.221	0.169
Accuracy	0.748	0.166	0.166
Delay	0.786	0.154	0.154
Precision	0.344	0.344	0.188

www.pjm.com 9 PJM©2016





	Current	75% threshold	75% threshold, no precision
Performance	0.984	0.984	0.984
Accuracy	0.997	0.997	0.997
Delay	1.000	1.000	1.000
Precision	0.956	0.956	0.956



- Regulation Qualification Testing
 - Qualification testing requirements to stay status quo
 - 3 passing tests for new regulation resources (75%)
 - 1 passing test for ownership/signal path changes (75%)
 - 1 passing test for unit up-rates (75%)
 - Up-rate tests will be limited to once per quarter
 - Performance scoring of qualification test will be in line with new proposed calculation
 - Threshold check on precision
 - If precision score > 75%, score interval status quo (1/3A +1/3D + 1/3P)
 - If precision score < 75%, score interval as precision only (1/3*0 +1/3* 0 + 1/3P)



- Regulation Participation Threshold
 - Participation in regulation needs to be held to a higher standard than the current 40% threshold
 - Participation thresholds should be in line with the qualification threshold
 - 75% 100-hour rolling average score to participate in regulation market
 - Compensation threshold to stay status quo
 - Compensation received when hourly score > 25%