

Offshore Wind and Transmission Planning

IPSAC

Oct. 29, 2021

Aaron Berner

Sr. Manager, Transmission Planning

PJM Interconnection

www.pjm.com | Public PJM © 2021





State Agreement Approach Implementation With NJ

- Scenario planning analysis
- Convene a public policy RTEP window
- Proposal evaluation and selection
- File SAA term agreement with FERC

Multi-State
Offshore Wind
Scenario Study

Offshore Wind Transmission Study Group (OTSG) 2020–2021 Scenario Analysis – Phase 1



State Agreement Approach and New Jersey Offshore Wind



State Agreement Approach (SAA) Process

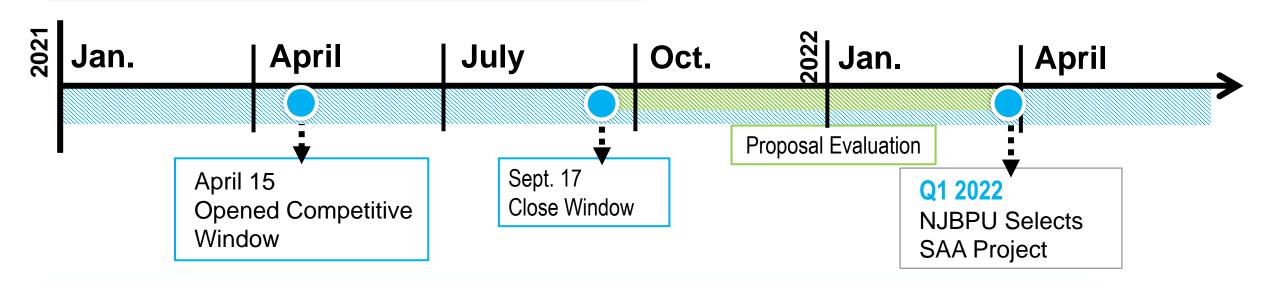
What Is the State Agreement Approach?

- PJM added an SAA transmission planning mechanism with its Order No. 1000 compliance filing (not needed for compliance with Order No. 1000), pursuant to which a state or states can request that PJM study a project designed to address public policy requirements identified by a state(s).
- If the state(s) voluntarily agrees to sponsor such a project and assumes responsibility for the allocation of all costs of the project, the SAA project will be included in the RTEP either as a Supplemental Project or state public policy project.

NJBPU and SAA Timeline

November 2020

NJBPU requested that PJM solicit proposals to address public policy needs in a competitive window.



Regulatory

- On Feb. 16, 2021, the Commission accepted the SAA Study Agreement between PJM and the NJBPU that authorized PJM to implement the SAA process to conduct an open window for OSW transmission.
- File Term Sheet Agreement 4Q 2021





NJBPU OSW Solicitation Schedule

	Capability Target (MW)	Capability Awarded	Issue Date	Submittal Date	Award Date	Estimated Commercial Operation Date
1	1,100 ⁽¹⁾	1,100	Q3 2018	Q4 2018	Q2 2019	2024—2025
2	1,200-2400 ⁽²⁾	2,658	Q3 2020	Q4 2020	Q2 2021	2027—2029
3	1,200	N/A	Q3 2022	Q4 2022	Q2 2023	2030
4	1,200	N/A	Q2 2024	Q3 2024	Q1 2025	2031
5	1,342	N/A	Q2 2026	Q3 2026	Q1 2027	2033

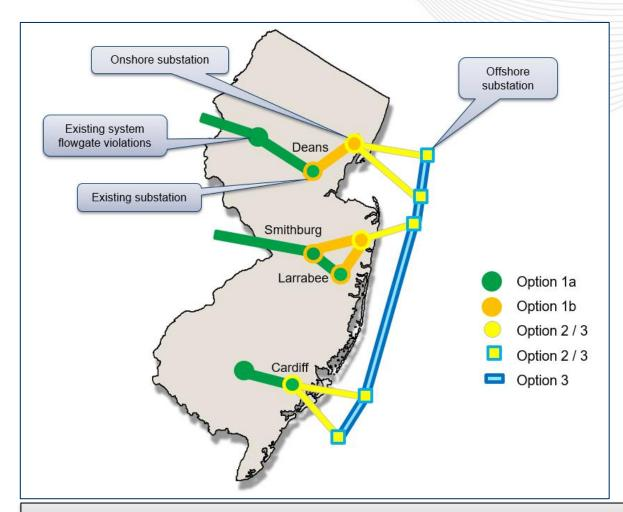
⁽¹⁾ NJBPU Solicitation Award – June 2019

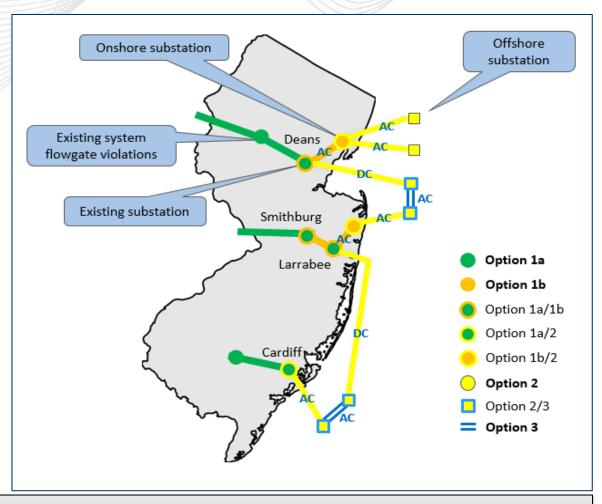
https://www.njcleanenergy.com/renewable-energy/programs/nj-offshore-wind/solicitations

⁽²⁾ NJBPU Solicitation Award – June 2021



Project Overview – Potential Solution Options





Diagrams are for illustration purposes only.

www.pjm.com | Public 7 PJM © 2021



Current Status to Review 2021 SAA Proposal Window for NJ OSW

Proposal evaluations are ongoing, and additional details are expected to be available for the November TEAC.

Total number of individual proposals received: **80**

Total number of proposals with Cost Commitment provisions: **57**

For more information on the NJ OSW SAA window, updates will be posted on the PJM TEAC webpage: https://www.pjm.com/committees-and-groups/committees/teac.aspx



Multi-State Offshore Wind Scenario Study

www.pjm.com | Public PJM © 2021



Offshore Wind Transmission Study Group Overview

- PJM and interested state agencies began meeting in October 2020 as an independent effort to consider offshore wind public policy needs.
 - Also factored in all PJM state RPS requirements
- The goal is to analyze and identify transmission solutions across the PJM region to accommodate the coastal states' offshore wind goals and PJM states' RPS requirements.
- PJM collaboration with states determined initial five scenarios to model.



2020 2021

Education

- State offshore wind targets
- Interconnection process
- Technical components of OSW turbines
- Transmission system overview
- Cost allocation
- Order 1000 and the State Agreement Approach
- Environmental and social considerations for OSW development

Phase 1 Scenario Development

- OTSG Sessions
- 1:1 meetings with coastal state agencies
- PJM feedback and coordination
- Scenario finalization

Simulation & Analysis

Initial Results July

Phase 2 Scenario Development

Final Report



Modeling and Analysis Overview

Consistent with PJM RTEP analysis

Powerflow reliability analysis for onshore transmission system

- Summer, winter and light load
- Simulated for years 2027 and 2035

Examined 100 kV and up across the entire PJM footprint

Only identified thermal violations

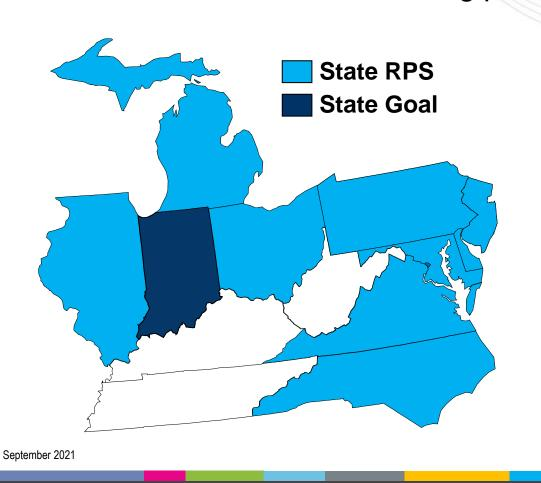
Transmission line conductor limits were used to establish transmission line overloads

Included RPS targets and carve-outs for each PJM state and modeled each state meeting its RPS target by required date



PJM States With RPS

State Renewable Portfolio Standards (RPS) require suppliers to utilize renewable resources to serve an increasing percentage of total demand.



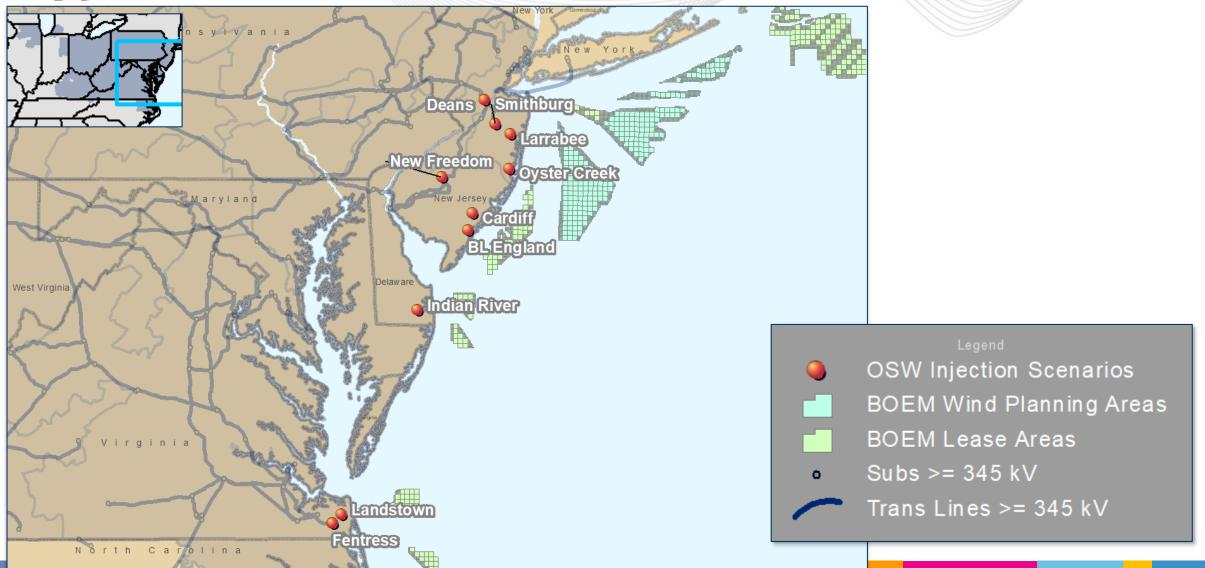
State RPS Targets*

NJ: 50% by 2030**	VA: 100% by 2045/2050 (IOUs)
MD: 50% by 2030	C: 12.5% by 2021 (IOUs)
DE: 40% by 2035	OH: 8.5% by 2026
	MI: 15% by 2021
PA: 18% by 2021***	IN: 10% by 2025***

- Minimum solar requirement
- * Targets may change over time; these are recent representative snapshot values
- ** Includes an additional 2.5% of Class II resources each year
- *** Includes non-renewable "alternative" energy resources



Scenario Injection Locations



www.pjm.com | Public PJM © 2021



Cost Estimates

- Range from \$627.34 million to \$3,213.14 million
 - OSW injection totals range 6,416 MW-17,016 MW

Key Conclusions/ Takeaways

- Costs increase significantly between 2027 and 2035 scenarios, commensurate with RPS requirements.
 - RPS targets modeled to be met in all scenarios
- Network upgrades and associated costs identified in all scenarios.
 - High-level analysis, non-inclusive of all PJM Tariff facilities, neighboring affected systems
- Market efficiency analysis for Scenario 1 demonstrates decreased gross load payments, especially for coastal states, among other benefits.
- Phase 1 results demonstrate system impacts, opportunities to identify possible regional solutions.
- Considerations of timeline and constructability

Report: https://www.pjm.com/-/media/committees-groups/committees/teac/2021/20211102/20211102-informational-report-offshore-wind-transmission-study-phase-1-results.ashx



SME/Presenter:
Aaron Berner,
Aaron.Berner@pjm.com



Member Hotline

(610) 666 - 8980

(866) 400 - 8980

custsvc@pjm.com