

# System Operations Report

Stephanie Schwarz

Manager, Markets Coordination

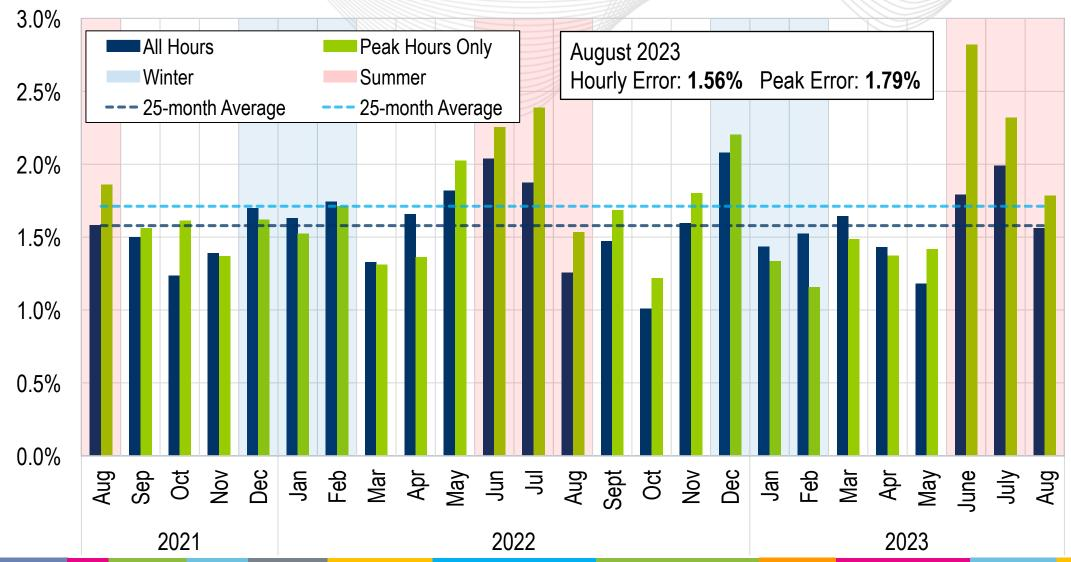
Operating Committee

September 7, 2023

www.pjm.com | Public PJM©2023

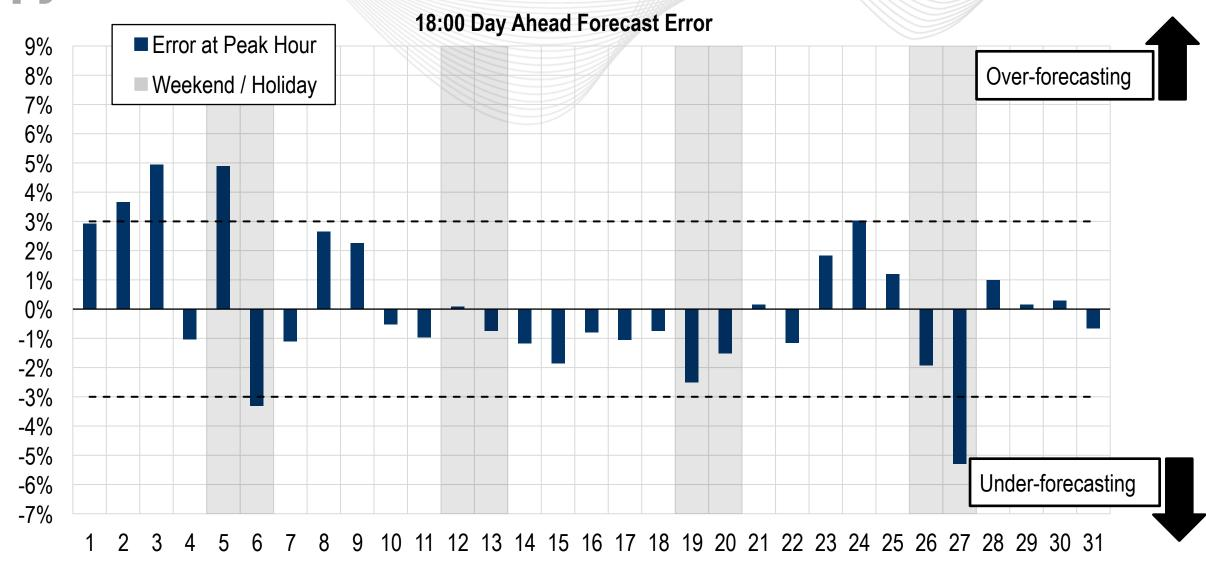


### Average Load Forecast Error





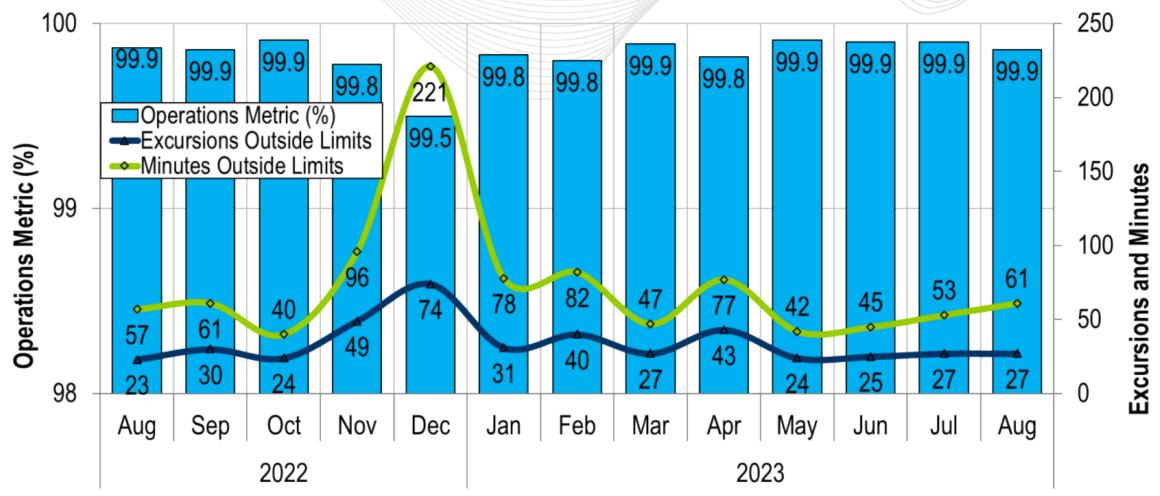
### Daily Peak Forecast Error (August)



www.pjm.com | Public 9JM©2023



## Monthly BAAL Performance Score



PJM's BAAL performance has exceeded the goal of 99% for each month in 2022 and 2023.



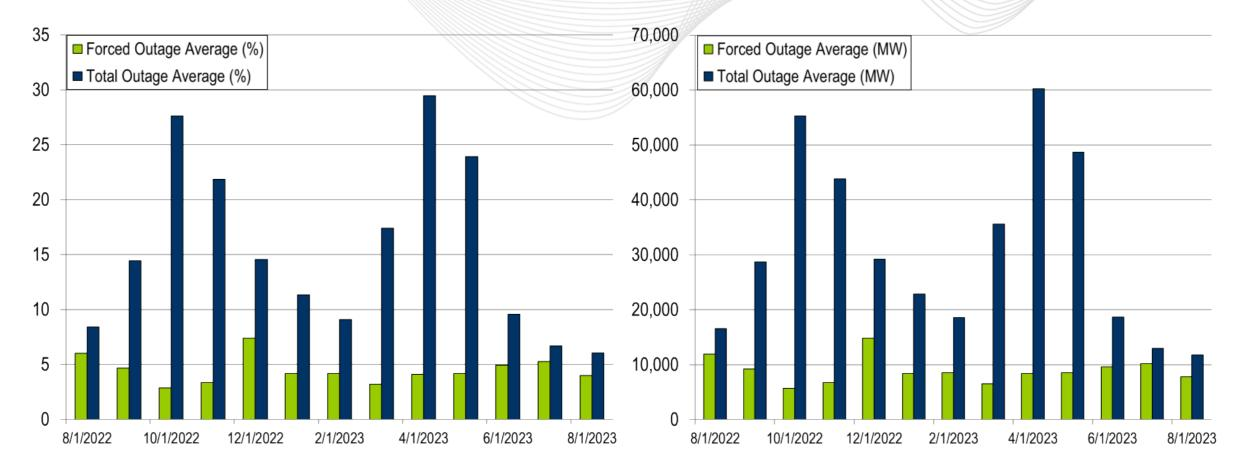
- 7 Shared Reserve events
- 1 Spinning Event
- The following Emergency Procedures occurred:
  - 1 Geomagnetic Disturbance Warning
  - -7 Hot Weather Alert
  - 11 Post Contingency Local Load Relief Warnings



There have been no shortage cases approved for the month of August 2023



# RTO Generation Outage Rate - Monthly

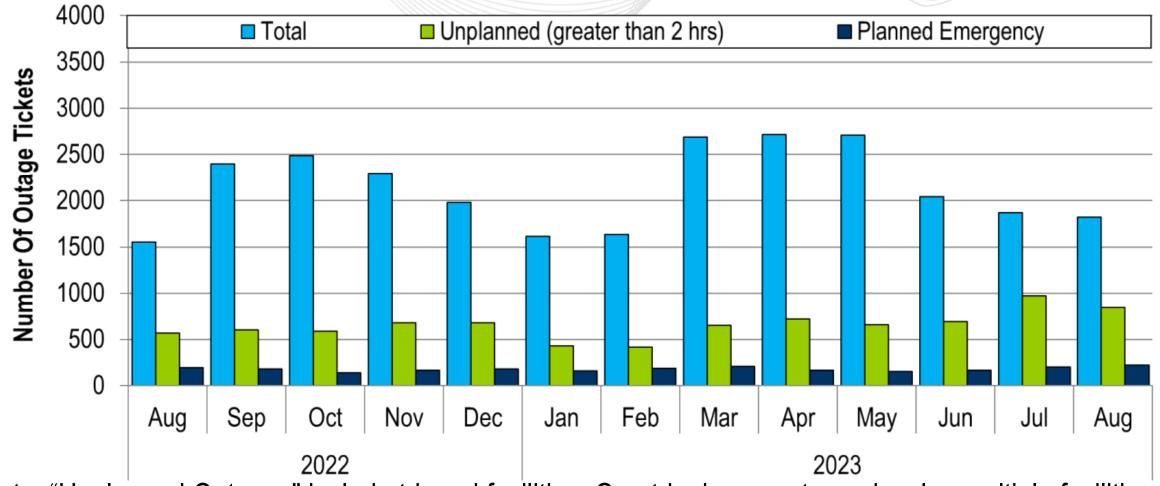


The 13-month average forced outage rate is 4.50% or 8,989 MW. The 13-month average total outage rate is 15.44% or 31,037 MW.

www.pjm.com | Public 7 PJM©2023



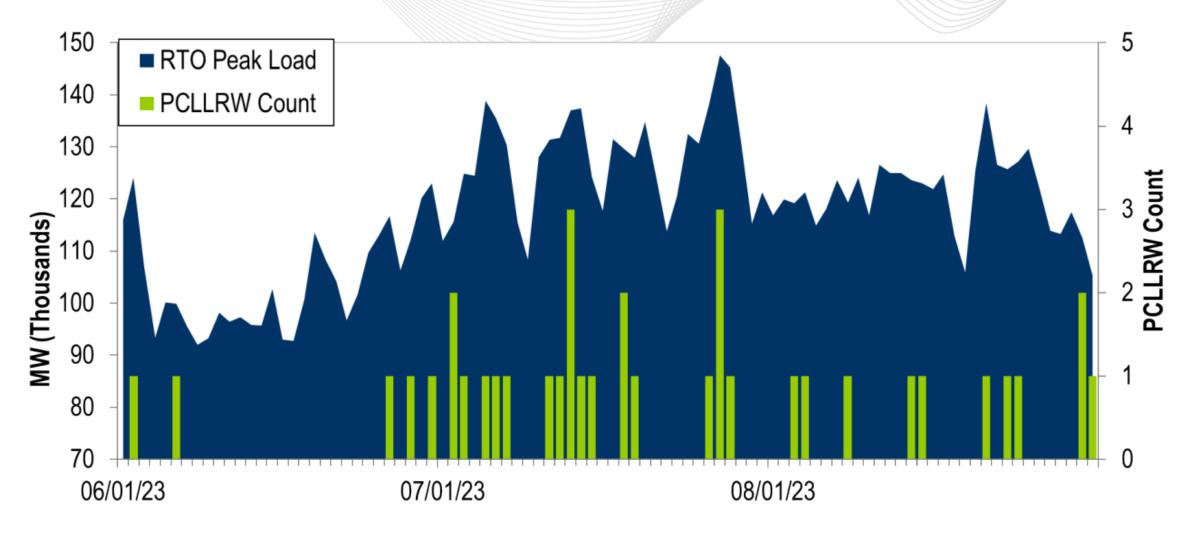
# 2022-2023 Planned Emergency, Unplanned, and Total Outages by Ticket



Note: "Unplanned Outages" include tripped facilities. One tripping event may involve multiple facilities.



# PCLLRW Count Vs. Peak Load - Daily Values For 3 Months





# Spin Response

Event	Date	Start Time	End Time	Duration	Region	Assigned (MW)	Response (MW)	Penalty (MW)	
1	08/10/23	00:41:38	00:49:11	00:07:33	RTO	2315.0	2315.0	0.0	



Presenter:

Stephanie Schwarz,

Stephanie.Schwarz@pjm.com

SME:

Ross Kelly,

Ross.Kelly@pjm.com

**System Operations Report** 



#### Member Hotline

(610) 666 - 8980

(866) 400 - 8980

custsvc@pjm.com



# Appendix

www.pjm.com | Public PJM©2023



# Balancing Authority ACE Limit - Performance Measure

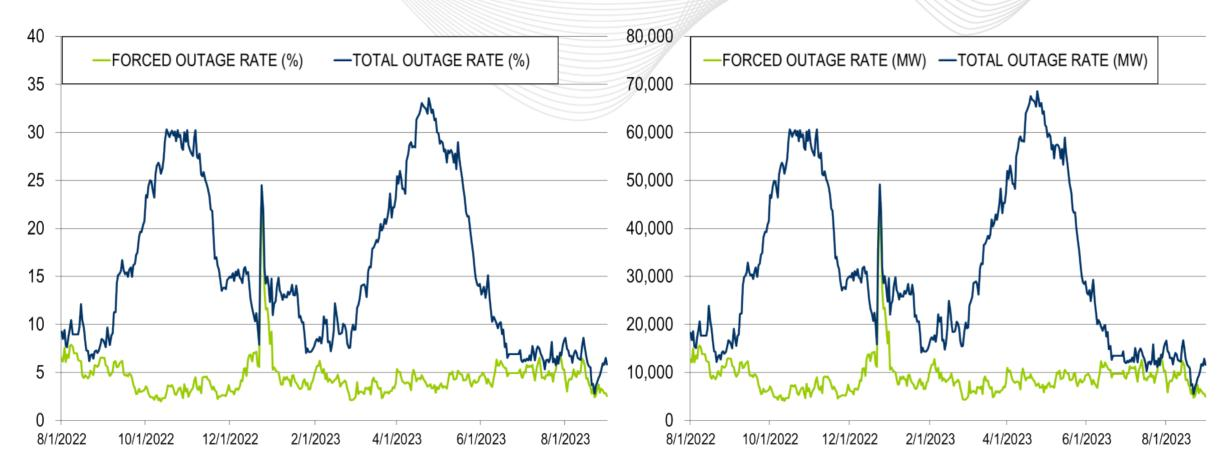
#### **Goal Measurement: Balancing Authority ACE Limit (BAAL)**

- The purpose of the new BAAL standard is to maintain interconnection frequency within a predefined frequency profile under all conditions (normal and abnormal), to prevent frequency-related instability, unplanned tripping of load or generation, or uncontrolled separation or cascading outages that adversely impact the reliability of the interconnection. NERC requires each balancing authority demonstrate real-time monitoring of ACE and interconnection frequency against associated limits and shall balance its resources and demands in real time so that its Reporting ACE does not exceed the BAAL (BAAL LOW or BAAL HIGH) for a continuous time period greater than 30 minutes for each event.
- PJM directly measures the total number of BAAL excursions in minutes compared to the total number of minutes within a month. PJM has set a target value for this performance goal at 99% on a daily and monthly basis. In addition, current NERC rules limit the recovery period to no more than 30 minutes for a single event.

www.pjm.com | Public PJM©2023



# RTO Generation Outage Rate - Daily



The 13-month average forced outage rate is 4.50% or 8,989 MW. The 13-month average total outage rate is 15.44% or 31,037 MW.



## PCLLRW Count Vs. Peak Load - Daily Values For 13 Months

